Math 11 Pre-Calculus LG 8

UNIT 2 REVIEW



In order to prepare for a Unit test, some activities are needed to properly study the material you will be tested on. The more questions you can practice, the better prepared you will become. It is also good practice to look at previous quizzes in this course to see the types of questions you might get on your next test, as well as see the ones that have caused you trouble in the past.



V LEARNING GUIDE EXPECTATIONS:

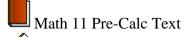
On the completion of this learning guide you will be able to:

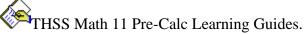
- LG 5: 1) analyze and graph quadratic functions and identify the vertex, domain and range, x and y intercepts, axis of symmetry, and direction of opening.
 - 2) convert quadratic functions from standard form to vertex form by "completing the square".
- LG 6/7: 3) solve quadratic equations by graphing.
 - 4) factor quadratic equations in order to find the solutions.
 - 5) solve quadratic equations by completing the square.
 - 6) use the quadratic formula to determine the solutions.



Take the LG8 Unit #2 test in the test centre.







LEARNING ACTIVITIES:

Expectation #1: LG #5 review.

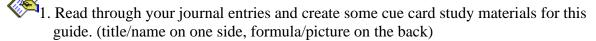
1. Read through your journal entries and create some cue card study materials for this guide. (title/name on one side, formula/picture on the back)



- 2. Complete the **Check Your Understanding** questions listed below:
 - pages 157-162 #11, 13, 15, 16bc, $18 \rightarrow 21$, and $23 \rightarrow 25$
 - pages 174-179 #3, 11, 13, 14, 19, 23, and 24
 - pages 194-197 #17, 18, 20, 21, 25, 27, 29, and 30
- 3. Complete the **Practice Test** on pages 201-203.



Expectation #2: LG #6/7 review.



- 2. Complete the **Check Your Understanding** questions listed below:
 - pages 215-217 #8, 12, 14, and $15 \rightarrow 18$
 - pages 229-233 #12, 15, 17, 19, 22, 23, 27, 30, and 31
 - pages 240-243 #11, 12, 13, 16, and $18 \rightarrow 21$
 - pages 254-257 #5, 10, 14, 15, 18, and $21 \rightarrow 23$ (extra 19)
- 3. Complete the **Practice Test** on pages 261-262.

PRACTICE UNIT TESTS

Practice test #1
Practice test #2
Practice test #3
Practice test #4



Expectation #3: Write the Unit test.

1. Now that you have completed the review material for this unit, it is time to write the **Unit #2 test**. Get a test slip and fill it out. **Take the test in the test center**.